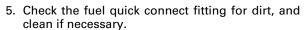
FUEL LINE INSPECTION

FUEL PRESSURE RELIEVING/QUICK CONNECT FITTING REMOVAL


- Before disconnecting fuel hose, relieve pressure from the system by starting the engine with the fuel pump connector disconnected.
- 1. Turn the ignition switch "OFF".

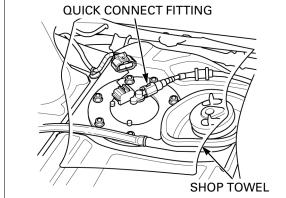
Remove the following:

- Floor panel (page 3-11)
- Floor panel side frame plate (page 6-39)
 Disconnect the fuel pump 5P connector.
- 2. Turn the ignition switch "ON".
- 3. Start the engine, and let it idle until the engine stalls.
- 4. Turn the ignition switch "OFF".



Place a shop towel over the quick connect fitting.





6. Pull the rubber off the fuel feed pipe.

